

## Lysozyme from chicken egg white

(Molecular Biology Grade)

REF

MO5471

Quantity: 500mg



Wet Ice

RUO



### Components

Contents	Quantity/ Volume	Storage Condition
Lysozyme	500mg	-20 °C

### Description

Lysozyme is a single chain polypeptide of 129 amino acids cross-linked with four disulfide bridges. It hydrolyzes  $\beta$  (1  $\rightarrow$  4) linkages between N-acetyl-muramic acid and N-acetyl-D-glucosamine residues in peptidoglycan and between N-acetyl-D-glucosamine residues in chitodextrin. The enzyme is often used for lysing bacterial cells by hydrolyzing the peptidoglycan present in the cell walls. Gram-positive cells are quite susceptible to this hydrolysis as their cell walls have a high proportion of peptidoglycan. Gram-negative bacteria are less susceptible due to the presence of an outer membrane and a lower proportion of peptidoglycan. However, these cells may be hydrolyzed more easily in the presence of EDTA that chelates metal ions in the outer bacterial membrane.

This prepared lysozyme, purified from chicken egg white, crystallized three times, dialyzed, and supplied as a lyophilized powder. Protein content by UV absorbance is >90% with the remainder (~ 10%) being buffer salts such as sodium acetate and sodium chloride.

(LYS-010-00/00) (1)

This highly purified enzyme preparation has been used in mass spectrometry as a protein mass calibration standard and in structural studies of proteins. It is suitable for use as a lysing agent in the purification of plasmid DNA using a boiling lysing technique.

**Molecular mass: 14,307 Da (amino acid sequence)**

### Optimal pH:

The activity of lysozyme is a function of both pH and ionic strength. The enzyme is active over a broad pH range (6.0-9.0). At pH 6.0, maximal activity is observed over a wider range of ionic strengths (0.02-0.100 M) than at pH 9.2 (0.01-0.06 M).

### Inhibitors:

Lysozyme is inhibited by indole derivatives, which bind to and distort the active site, and imidazole, which induces the formation of a charge-transfer complex. It is also inhibited by surface-active agents.

such as sodium dodecyl sulfate, sodium dodecanate, and dodecyl alcohol. Other compounds of these types with carbon chains of 12 or more carbons in length will also inhibit lysozyme.

### Substrates:

The natural substrate for lysozyme is the peptidoglycan layer of bacterial cell walls. However, a variety of low molecular mass substrates including murein degradation products as well as synthetic compounds have been used for various photometric, isotopic, and immunological lysozyme assays.

### Precautions and Disclaimer

This product is for Research use only, not for drug, household, or other uses.

(2)






### Preparation Instructions

Use a freshly prepared lysozyme solution in 10 mM Tris-HCl, pH 8.0.

### Storage/Stability

The product, as supplied, should be stored at  $-20^{\circ}\text{C}$ . When stored at  $-20^{\circ}\text{C}$ , the enzyme retains activity for at least 4 years.

### Signs

Signs	Definitions
	Temperature range on product use
	For Research Use Only
	Product shipping conditions
	Name and address of the manufacturer of the product
	Product technical code



Unit 9, Rouyesh building, Science and Technology Park, Tarbiat Modares University, Pajouhesh Blvd, Tehran, Iran



+982191082111



[www.sinaclon.com](http://www.sinaclon.com)



[hi@sinaclon.com](mailto:hi@sinaclon.com)